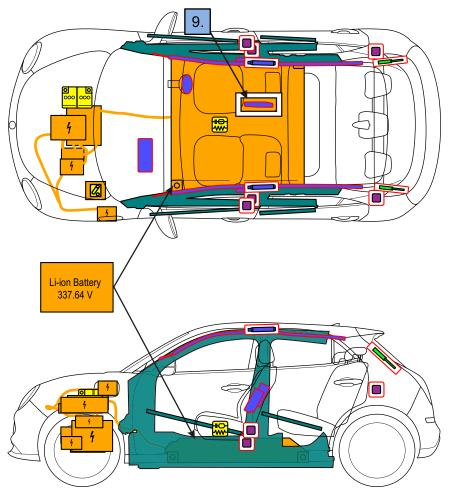


ORAFive-door Hatchback from 2022









Legend

	Airbag		Stored gas inflator	Seat belt preten- sioner	1	SRS control unit	000 000	Battery low voltage
	Gas strut/Preload- ed spring		High strength zone	Zone requiring special attention	<u> </u>	Battery pack, high voltage	2	High voltage power cable
4	High voltage component	%	Low voltage device that disconnects high voltage					

This overview shows the maximum range of equipment of the vehicle.	ID No.	Version No.	Page No.
	LGW-ORA-ES11-3	01	1/4



ORA

Five-door Hatchback from 2022



1. Identification / recognition



LACK OF ENGINE NOISE DOES NOT MEAN VEHICLE IS OFF. SILENT MOVEMENT OR INSTANT RESTART CAPABILITY EXISTS UNTIL VEHICLE IS FULLY SHUT DOWN. WEAR APPROPRIATE PPE.

Front car logos position



Rear car logos position

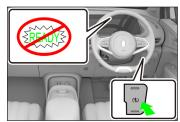


2. Immobilisation / stabilisation / lifting


Immobilise and stabilise the vehicle











- Apply parking brake;

• Press "P" button;

- Shut power off.

Jacking points

Support position

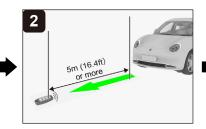
3. Disable direct hazards / safety regulations

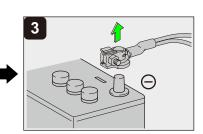
Main disabling method








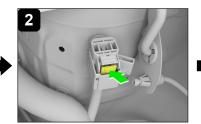




Alternative disabling method









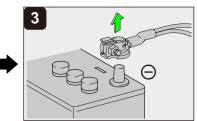
Access to 12V battery











This overview shows the maximum range of equipment of the vehicle.

ID No.	Version No.	Page No.
LGW-ORA-ES11-3	01	2/4



ORA

Five-door Hatchback from 2022



4. Access to the occupants

High strength steel




Mechanical / Electrical seat adjustment







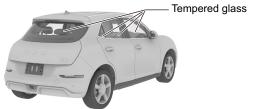




Glass types



Tempered glass



5. Stored energy / liquids / gases / solids





























337.64 V







550±10 g

6. In case of fire



USE LARGE AMOUNTS OF WATER

If it is difficult to apply copious amounts of water to the high voltage battery, it is recommended to allow the high voltage battery to burn itself out.





BATTERY RE-IGNITION!











This overview shows the maximum range of equipment of the vehicle.	ID No.
	LGW-ORA-ES11-3



ORA Five-door Hatchback from 2022



7.In case of submersion

Proper personal protective equipment should be worn when handling any flooded vehicle. Pull the vehicle out of water as much as possible, immobilise the vehicle and disable the vehicle before starting any operation (see chapter 3).

Tilt the vehicle to one side to allow water to drain out of the vehicle.

8. Towing / transportation / storage

Location front hook

Location rear hook







STORE AT SAFE DISTANCE FROM OTHER VEHICLES!





BATTERY RE-IGNITION!









9. Important additional information



Driver's seat has a far side airbag in addition to the side airbag. Location of far side airbag is shown in the mark 9. on page 1.

10. Explanation of pictograms used

Pictogram	Designation	
	Remove smart key	
	Bonnet	
☐ IR ∭	Use thermal Infrared camera	
<u> </u>	General warning sign	

Pictogram	Designation	
	Flammable	
	Explosive	
	Corrosives	
	Air-conditioning component	

Pictogram	Designation		
	Hazardous to the human health		
	Use water to extinguish the fire		
4	Warning, Electricity		

This overview shows the maximum range of equipment of the vehicle.	ID No.	Version No.	Page No.
	LGW-ORA-ES11-3	01	4/4